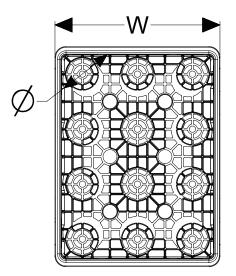
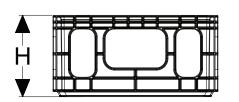
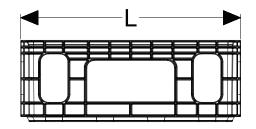
1L Half Depth Crate







Specifications	IN/LB	MM/KG
Length (L)	15.3	387
Width (W)	11.4	290
Height (H)	5.65	144
Pocket Diameter (ø)	3.52	89.4
Nesting Increment	5.3	135
Weight	1.75	0.79



Specifications

- Ergonomic, sturdy handles for ease with grasping, lifting and carrying
- Twist 'n slide bottom locates and locks crates and closures for stability in transit, yet releases easily for unloading
- Nested crates interlock for secure stacking in storage, return transit and unloading
- De-nest easily either manually or with automated de-nester
- Customized color and branding available to promote brand equity and asset management
- Optional bar code, RFID and proximity marketing enablement
- Large display windows highlight labels, branding and bottle profiles
- Large brand panel for increased brand awareness
- Higher sidewall increases bottle stability
- Engineered high density polyethylene (HDPE) material for enhanced strength and durability

Corporate Headquarters 4010 East 26th St., Los Angeles, CA 90058 (800) 421-6244 • (323) 262-5145

Locations

Los Angeles, CA • Orlando, FL • Atlanta, GA • De Soto, KS Erie, PA • Dallas, TX • Kenosha, WI • Quebec, Canada Querétaro, Qro., Mexico

Web: www.rehrigpacific.com



A FAMILY TRADITION OF GROWTH, SERVICE AND INNOVATION