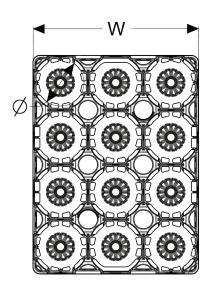
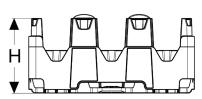
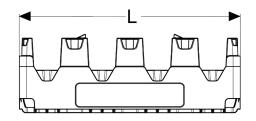
1.5L 12 Pack Castle Crate





Specifications	IN/LB	MM/KG
Length (L)	15.4	391.16
Width (W)	11.55	293.37
Height (H)	5.25	133.35
Pocket Diameter (ø)	3.78	96.01
Nesting Increment	3.0	76.2
Weight	2.15	.0975





Specifications

- Ergonomic, sturdy handles for ease with grasping, lifting and carrying
- Twist 'n slide bottom locates and locks crates and closures for stability in transit, yet releases easily for unloading
- Customized color and branding available to promote brand equity and asset management
- Optional bar code, RFID and proximity marketing enablement
- Large brand panel for increased brand awareness
- Tall columns increase bottle's stability in transit
- Large display windows highlight labels, branding and bottle profiles
- Engineered high density polyethylene (HDPE) material for enhanced strength and durability
- Nested crates interlock for secure stacking in storage, return transit and unloading
- De-nest easily either manually or with automated de-nester
- Highly nestable to reduce space needed for empty storage

Corporate Headquarters 4010 East 26th St., Los Angeles, CA 90058 (800) 421-6244 • (323) 262-5145

Locations

Los Angeles, CA • Orlando, FL • Atlanta, GA • De Soto, KS Erie, PA • Dallas, TX • Kenosha, WI • Quebec, Canada Querétaro, Qro., Mexico

Web: www.rehrigpacific.com



A FAMILY TRADITION OF GROWTH, SERVICE AND INNOVATION